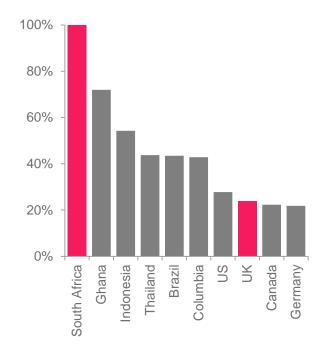


## The genesis of Vitality, and the need to make people healthier:

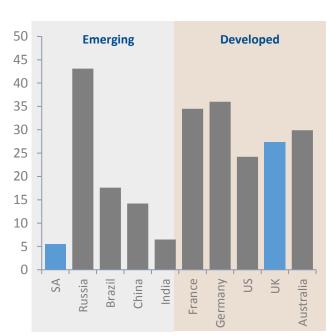
#### Overview of the South African healthcare system

## Burden of disease

(Indexed, SA = 100)



Doctors per 10,000



SA has an absolute burden of disease 4 times higher than UK

Significant undersupply of doctors, with levels aligned with low income countries

Regulatory system

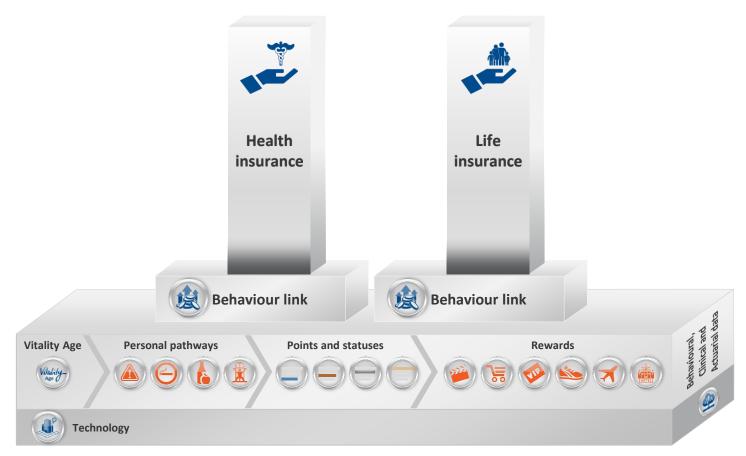


| Risk adjusted premium      | R1,200 | R4,500 |
|----------------------------|--------|--------|
| Average premium per family | R3,000 | R3,000 |

Non-discriminatory and egalitarian private health care funding system

#### The genesis of Vitality, and the need to make people healthier:

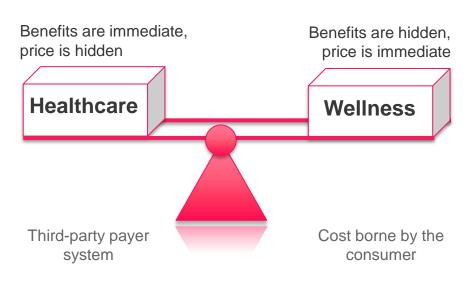
An insurance model that integrates prevention and health promotion with sickness care



# The use of incentives is a critical enabler of the model: Issues of behavioural psychology

Individual behaviour is irrational and difficult to change
The health – wellness paradox

## Other behavioural psychology issues



Conflicting information

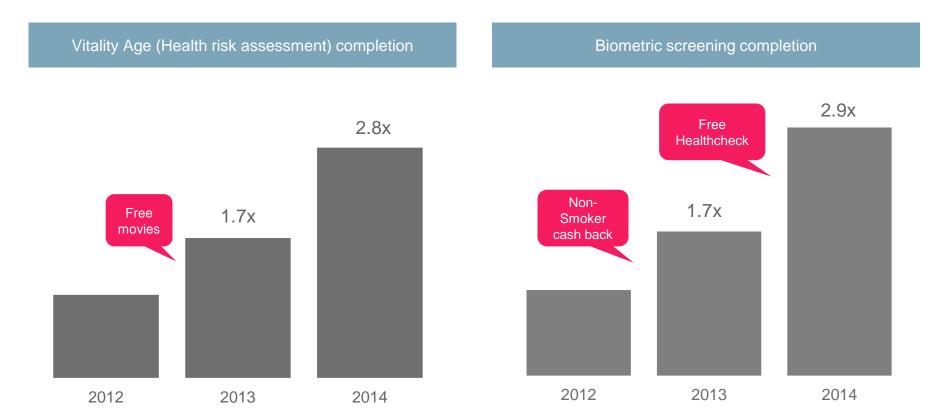
True impact of different health and wellness approaches is not well understood

Overoptimism People tend to overestimate their current state of health and their ability to improve it in the future

Hyperbolic discounting

Future rewards of a healthy lifestyle are significantly undervalued relative to cost today

Vitality motivates simple and complex behaviour change

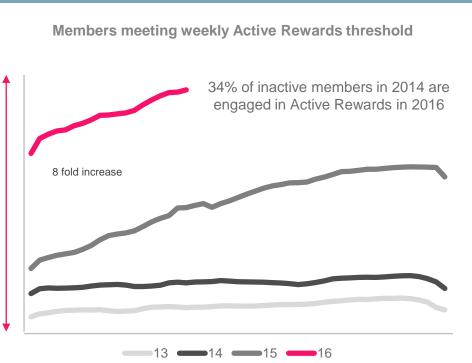


Source: Vitality UK member data

Vitality motivates simple and complex behaviour change – example of physical activity







Source: Vitality UK member data

#### Vitality motivates simple and complex behaviour change – example of nutrition

Published in final edited form as:

Am J Health Behav. 2013 January; 37(1): 56-61. doi:10.5993/AJHB.37.1.6.

# Eating Better for Less: A National Discount Program for Healthy Food Purchases in South Africa

Ruopeng An, MPP, MPhil<sup>a,\*</sup>, Deepak Patel, MD, MPhil<sup>b</sup>, Darren Segal, BSc<sup>c</sup>, and Roland Sturm, PhD<sup>d</sup>

<sup>a</sup>Pardee RAND Graduate School, Santa Monica, California, U.S.

<sup>b</sup>University of Cape Town, Cape Town, South Africa, and Discovery Health, Johannesburg, South Africa

°Discovery Health, Johannesburg, South Africa

dRAND Corporation, Santa Monica, California, U.S.

#### **Abstract**

Background—Improving diet quality is a key health promotion strategy. The HealthyFood program provides up to a 25% discount on selected food items to about 260,000 households across South Africa.

Objectives—Examine whether reducing prices for healthy food purchases leads to changes in self-reported measures of food consumption and weight status.

Methods-Repeated surveys of about 350,000 HealthyFood participants and nonparticipants.

Results—Program participation is associated with more consumption of fruits/vegetables and wholegrain foods, and less consumption of high sugar/salt foods, fried foods, processed meats, and fast-food. There is no strong evidence that participation reduces obesity.

Conclusions—A substantial price intervention might be effective in improving diets.

#### Introduction

Improving diet quality is a key health promotion strategy. Released in June 2011, the National Prevention Strategy: America's Plan for Better Health and Wellness, considers healthy eating a priority area and calls for increased access to affordable healthy foods in communities (National Prevention Council, 2011). A hotly debated topic is the role of food prices: Nutrient-rich foods including fruits and vegetables, have become more expensive relative to calorie-dense, nutrient-poor foods, and some researchers believe that the increasing price differential contributes to obesity and sociodemographic health disparities (Drewnowski and Specter, 2004; Drewnowski and Darmon, 2005; Monsivais and Drewnowski, 2010). Drewnowski, 2010;

It is not known whether a price discount on fruits, vegetables, or other healthy foods can meaningfully change dietary behaviors in the population, let alone reduce the prevalence of obesity. The Food, Conservation, and Energy Act of 2008 (Public Law 6124, also known as the Farm Bill, Senate and House of Representatives, 2008) requires the U.S. Department of

#### Discounts of 10% and 25% for healthy foods resulted in ...



an increase in the ratio of healthy food expenditure to total food expenditure by

0% and 9.3%



an increase in the ratio of fruit and vegetables to total food expenditure by

,5.7% and 8.5%



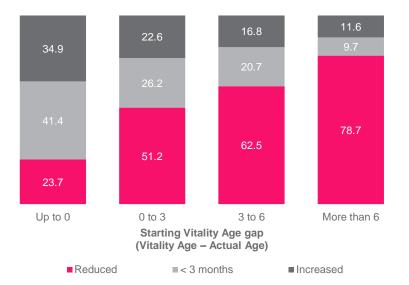
and a decrease in the ratio of less-healthy foods to total food expenditure by

5.6% and 7.2%

#### **Engagement in wellness results in a reduction in risk**


Reductions in Vitality Age are evident across the board

#### Change in Vitality Age gap after 1 year



Two-thirds of engaged Vitality members reduce their Vitality Age gap over a period of 1 year

Engagement results in reduced risk factors



% at-risk in 2014 who moved into healthy range in 2015

| Of 5,355 | Of 37,733 | Of 47,033 |
|----------|-----------|-----------|
| members: | members:  | members:  |
| 35%      | 43%       | 30%       |

Source: Vitality UK member data

#### Healthcare outcomes are amplified in a full indemnity system (akin to the NHS)



#### Vitality's experience in South Africa

Risk-adjusted hospital costs for engaged Vitality members are 10% – 40% lower than non-engaged members for non-chronic conditions, including 34% lower for mental illness

Risk-adjusted hospital costs for engaged Vitality members are 10% – 30% lower than non-engaged members for chronic conditions, including 21% lower for mental illness

Admission rates are 10% lower, length of stay in hospital 25% lower and hospital cost per patient 14% lower for highly-engaged Vitality members relative to members not registered on Vitality

Each additional gym visit per week over a 3-year period resulted in a 2-3% reduction in the probability of hospitalisation of members in years 4 and 5

# Are the benefits of good health limited to claims costs? Healthier people perform better on a range of important outcomes

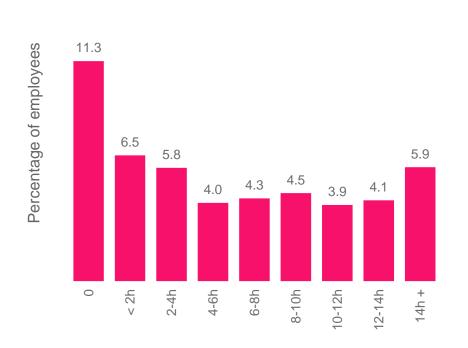
#### **Suffer less from** More engaged at Sleep better More productive **Enjoy life more** work stress % of employees who % of employees with % of employees who Number of productive % of employees with sleep < 7 hours 2 or more are not engaged in days lost per low or moderate life dimensions of work their jobs employee per year satisfaction stress Vitality Age gap (Vitality Age – actual age) (Vitality Age – actual age)

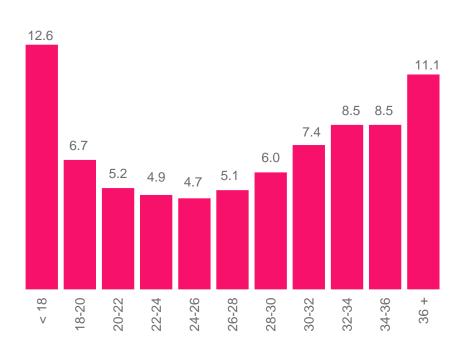
Source: Britain's Healthiest Workplace 2016

#### **Considerations for mental wellbeing:**

There is a strong correlation between physical and mental health – the direction of the relationship is unknown

# Percentage of employees with at least mild symptoms of depression





Hours of physical activity per week

Body mass index

Source: Britain's Healthiest Workplace 2015

11

